



# LR6594 STANDARD • 5YR **LED CFL DIRECT INSTALL**

FOUR PIN-BASE REPLACEMENT LAMPS FOR **CFLS - HORIZONTALLY-MOUNTED LAMPS** 

#### **FEATURES**

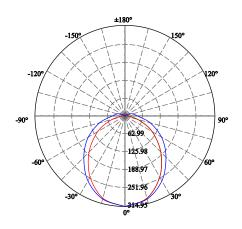
- PLUG & GO™ works with compatible electronic ballast
- · Easy installation
- Horizontal mounting

## **APPLICATION**

Ideal for retrofitting 18W-42W 4 pin CFL G24 lamps frequently used in downlights and sconces.

\*Not suitable for use with emergency ballast or signs.

### **LIGHT DISTRIBUTION CURVE**



ELECTRICAL	LAMP	SYSTEM POWER
Wattage	9W	11W
Voltage	120-277V	
Power Factor	0.87	
Total Harmonic Distortion (THD)	24.5	
LIGHTING PERFORMANCE		
Lumens		850
Lumens Per Watt (Lm/W)	78	
Color Temperature (CCT)	4000K	
Color Rendering (CRI)	83	
R9 (Red Value)	N/A	
R13 (Skin Tones)	N/A	
Beam Angle	120°	
Light Distribution	Type VS	
Dimmable Lighting Control	<b>Dimmable</b> with dimming ballast	
ENVIRONMENT		
Operating Temperature	-4	1° ~ 113°F
Suitable Location	DAMP	
Ingress Protection Rating	IP20	
Suitable Fixture Style	Enclosed	
LIFESPAN		
Average Life (Hours)	50,000	
Warranty (Years)	5	
COMPONENTS		
LED Light Source	N/A	
CONSTRUCTION		
Housing	PC	
Base / Power Supply	G24q 4 Pin / Plug In	
Finish	White	
QUALIFICATIONS		
Manufacturer Model #	90475	
ROHS compliant		

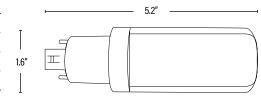


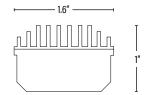
Manufactured by P.Q.L., Inc. • Published lumens on LED products are approximate and may vary slightly.

# LR6594 STANDARD • 5YR LED CFL DIRECT INSTALL



DIMENSIONS (Inches)	
Length	5.2"
Width/Diameter	1.6"
Height	1"
Weight (Lbs)	





Line drawings may not be to scale and are for general reference only.

PACKAGING		UPC	<b>DIMENSIONS</b> (LxWxH)	<b>GROSS WEIGHT</b> (Lbs)
Master Carton	50	10811768027218		
Inner Carton	10	20811768027215		
Individual Box	1	811768027211		
Country of Origin	China			
HS Tariff	9405.40.8200			

#### **ORDERING**

ITEM#	DESCRIPTION	CASE
LR6594	LED 9W/G24q/4 PIN/DI/40K/120-277V/H	10/50

Manufactured by P.Q.L., Inc. - Manufacturer Model # 90475