



LHP105 LT. COMMERCIAL • 7YR LED PREMIUM COMPASS HIGH BAY

HIGH-BAY LUMINAIRES FOR COMMERCIAL AND INDUSTRIAL BUILDINGS

FEATURES

- · Die cast aluminum for better heat dissipation.
- Dust proof and anti-corrosive.
- · Elegant design.
- High efficiency Powerstar driver with built-in 4KV surge protection.
- Junction box available. (Sold separately, installation required

APPLICATION

Ideal for commercial and industrial applications; malls, warehouses, factories, retail stores, athletic facilities, workshops, airports, and large areas.

FIXTURE WITH JUNCTION BOX



ELECTRICAL

ELECTRICAL		
Wattage	99W	
Voltage	120-347V	
Power Factor	0.9	
Total Harmonic Distortion (THD)	13.4	
LIGHTING PERFORMANCE		
Lumens	14861	
Lumens Per Watt (Lm/W)	150	
Color Temperature (CCT)	5000K	
Color Rendering (CRI)	85	
R9 (Red Value)		
R13 (Skin Tones)		
Beam Angle	120°	
Light Distribution	Type VS	
BUG Rating (Backlight, Uplight, and Glare)	B3 - U2 - G1	
Dimmable Lighting Control	(Dimmable 0-10V, Range 10% - 100%	
ENVIRONMENT		
Operating Temperature	-22°~ 122°F	
Suitable Location	WET	
Ingress Protection Rating	IP65	
LIFESPAN		
Average Life (Hours)	50,000	
Warranty (Years)	7	
COMPONENTS		
LED Light Source	Seoul 3528	
Driver	PSD-L100-A03	
CONSTRUCTION		
Housing	Aluminum	
Lens	Tempered Glass	
Base / Power Supply	Hard Wired	
Finish	Black	
QUALIFICATIONS		
Manufacturer Model #	90344	



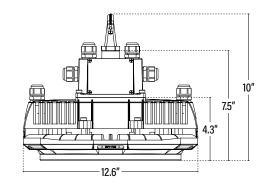
RoHS compliant

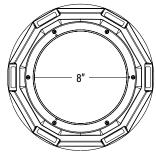
Manufactured by P.Q.L., Inc. · Published lumens on LED products are approximate and may vary slightly. · Specifications are subject to change without notice.

LHP105 LT. COMMERCIAL • 7YR LED PREMIUM COMPASS HIGH BAY



DIMENSIONS (Inches)	No Box	W/ Junction Box
Width/Diameter	12.6"	12.6"
Height	6.8"	10"
Weight (Lbs)		





PACKAGING		UPC	DIMENSIONS (LxWxH)	GROSS WEIGHT (Lbs)
Master Carton	1	811768023374	15.8" x 15.8" x 9.5"	13.7
Country of Origin	China			
HS Tariff	9405.10.6020			

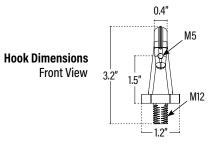
ORDERING

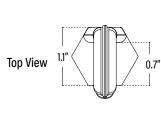
ITEM#	DESCRIPTION	CASE
LHP105	LED COMPASS HIGH BAY 100W/50K/120-347V/DIMMABLE/V2	1
Manufactured I	py P.Q.L., Inc Manufacturer Model # 90344	
ACCESSOR	ES	
LHPJBX	JUNCTION BOX ACCESSORY FOR LED COMPASS HIGH BAY	1
LHMBL ¹	ADJUSTABLE ANGLE MOUNTING BRACKET FOR COMPASS HIGH BAY	20
LHSEN ²	MICROWAVE MOTION SENSOR FOR COMPASS HIGH BAY/100-277V 1-10V DIMM/KIT	10
LHAL16	16" ALUMINUM REFLECTOR FOR COMPASS HIGH BAY	1
LHPA16	16" ACRYLIC REFLECTOR FOR COMPASS HIGH BAY	1
LHBL16	16" ACRYLIC BOTTOM LENS FOR ACRYLIC REFLECTOR FOR COMPASS HIGH BAY	1

¹The Adjustable Angle Mounting Bracket is only compatible without the use of the junction box.

ADDITIONAL INFORMATION:

- Safety rope length approximately 5' 9"
- Power and dimming cord length approximately 11.8" 15.7" Stock with a production date code on or after 11/2020 will have a 72" (6FT) cord length.
- Multiple screw holes are conveniently placed throughout the top of the fixture to connect occupancy sensors and reflectors.
- Emergency Battery Back Ups are available for 120-277V applications by special order. Contact your sales representative to discuss your specific needs.





² Motion Sensor and Waterproof Connector are compatible as long as the input voltage does not exceed the rating of the accessory.